Welcome to Ardbrecknish House

We are delighted to have you stay with us. To ensure a smooth check-in process, please follow the step by step instructions below. Please review the entire guide prior to arrival and if you have any questions please do get in touch. Should you need any assistance at the time of checkin please call the number shown below. It is recommended that the guide is downloaded in case there are any issues with internet connectivity when you arrive. Please also review the information sent via email regarding the private water supply and local shopping centres.

Check-In Details

Check-In Time: 3pm

Address

Ardbrecknish House

Ardbrecknish

Dalmally

Argyll and Bute

PA33 1BH

Directions

Upon Arrival please park in the area allocated for your apartment to make unloading easier.

Locate your apartment entrance as shown in the images below.


Retrieve key using the locksafe provided. There is one key provided per apartment.






Parking


- Upper Tower
- Follow the track straight down to the Rear Carpark, to arrive at the rear of the building.











Top Car Park if parking is limited in the allotted areas this area acts as an overspill carpark for all apartments.

Entry Instructions

Lockbox/Keysafe Instructions

Upper Tower

- 1. Locate the front door of the property, at the top of the concrete staircase.
- 2. THe door to the apartment is to the right at the top of the stairs.
- 3. You will find a lockbox adjacent to the door of the apartment.
- 4. Use the dials to enter the code sent to you.
- 5. Pull down black button to the left of the dials to open the key compartment
- 6. Unlock the door and enter the apartment.

Wi-Fi Information

- Network Name (SSID): BTB-K9W9HK
- QR code located inside the front and rear entrance to the main building

Emergency Contacts

Host Contact: +44 (0)7534075893
Local Emergency Services: 999

Check-Out Instructions

Check-Out Time: 1000

- 1. Ensure all windows and doors are locked.
- 2. Return the key to the lockbox (if applicable).
- 3. Dispose of any rubbish in the waste bins located at the top carpark.
- 4. Strip beds
- 5. Ensure all lights and heating switched off.
- 6. Leave the property in a tidy condition.

We hope you have a wonderful stay!

If you have any questions or need further assistance, do not hesitate to contact us.

Best regards,

Ardbrecknish House Management Team

ardbrecknish@btconnect.com